
## wb form

UPW Extendable Table. Design Ulrich P. Wieser





# wb form

## wb form

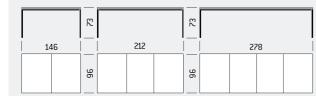
### **UPW Extendable Table. Design Ulrich P. Wieser**

Developed in the 1960s by Ulrich P. Wieser, this extendable table stands out, thanks to its simple and unobtrusive – yet extremely sturdy – construction. Even when fully extended, the table meets every need: the legs are placed where they don't get in the way – at the ends.The pull-out mechanism is easy to operate and, with just a simple movement, the table is turned into a large, festive dinner table. The classic legs allow combining different types of chairs.

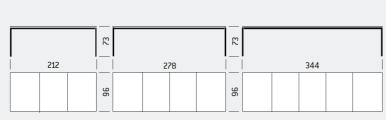
The tabletop is available in a selection of well-seasoned woods, which are carefully processed and finished with oil, soap or varnish. The table is available in two base sizes, each of which can be extended with two leaves: Model A from 146 to 278cm; Model B from 212 to 344cm. The UPW extendable table is a sturdy and long-lasting piece of furniture that delights, thanks to its superior workmanship and usefulness.



#### Dimensions



**Model 1010 A, 2 – 4 segments:** 146 x 96 x 72 cm (2 segments) extendable to 212 or 278 cm (3 or 4 segments)



**Model 1010 B, 3 – 5 segments** 212 x 96 x 72 cm (3 segments) extendable to 278 or 344 cm (4 or 5 segments)

### UPW Extendable Table. Design Ulrich P. Wieser

#### The Idea

Ulrich P. Wieser has designed a range of tables suitable for both everyday use and special occasions. With just a few simple movements, the tables can be extended to fit the occasion and to accommodate more people. The neutral frame can be combined with a selection of tabletops to match the most varied interior styles.

#### Two Sizes

Based on your requirements and space, you can choose between two sizes. Model 1010 A, 2 - 4 segments:146 x 96 x 72 (2 segments) extendable to 212 or 278 (3 or 4 segments). Model 1010 B, 3 - 5 segments 212 x 96 x 72 (3 segments) extendable to 278 or 344 (4 or 5 segments)

#### Pull-out Mechanism

Two extension leaves are placed below the tabletop. They are not visible from the outside and are precision-fitted into the frame. One person can effortlessly extend the table and push it together again. The extension leaves fit safely and seamlessly into the top.

#### Wood and Finish

Each table is individual and unique. For the tabletops, there is a selection of finest woods featuring beautiful colours and textures. You can select from a range of woods and finishes: veneer, solid wood-panelled frame and solidwood plywood with oil, soap or lacquer finish.



## wb form



### Standard designs

Standard version, veneered: ash black / natural lacquer finish, walnut black / natural lacquer finish

Solid wood frame panelling: walnut, cherry, ash, oak

Solid wood laminate: sycamore, steamed beech, oak, ash, wild service, cherry, pear, walnut, elm



Example walnut, finish: soap, Frame paneling